



Dive into SUMMER READING

with activities from your friends at Random House Kids!








Duck & Goose Beach Boogie

Everybody UP! It's time to dance. Just follow these ten easy steps to get energetic kids movin' and groovin' like Duck and Goose:

- 1. Flap your wings three times.
- 2. Let out a loud goose "HONK!"
- 3. Twitch your tail three times.
- 4. Let's hear a big duck "QUACK!"
- 5. March through the meadow (either march in place or follow a leader around).
- 6. Float on the stream (slow the march down and put your arms out to your sides).
- 7. (Put your hand to your forehead as if you're looking for something in the distance). Call out excitedly, "There's the beach!"
- 8. Run to the water (run in place).
- 9. Splash-dance in the waves (kick your left foot out, then your right). Repeat!
- 10. Last step: Lie down on the warm sand and say, "Ahhhhhhh."



Duck & Goose Go to the Beach Read-Aloud



Just like going into the ocean at the beach, there's no better way to kick off your event than jumping right in! It's storytime. Gather the kids around and hold the book so they can see the pictures as you read. At the end of the story, ask the kids questions, such as:

"Who's been to a beach?"


"What did you do when YOU went to the beach?"


"If you were going on an adventure, where would YOU go?"




Duck & Goose Finger Puppets

With the help of an adult cut out these characters, wrap them around your fingers and lock in the tabs.









Duck & Goose Matching Game

Test your memory with the Duck & Goose Matching Game! With the help of an adult, cut out the 16 squares below and place them facedown on a flat surface, scrambled. Next, turn two over. If they match, keep them facing up; if not, flip them over again. Keep repeating until you get all eight matches. Play again to see if you get quicker, or challenge a friend!



Duck Mask

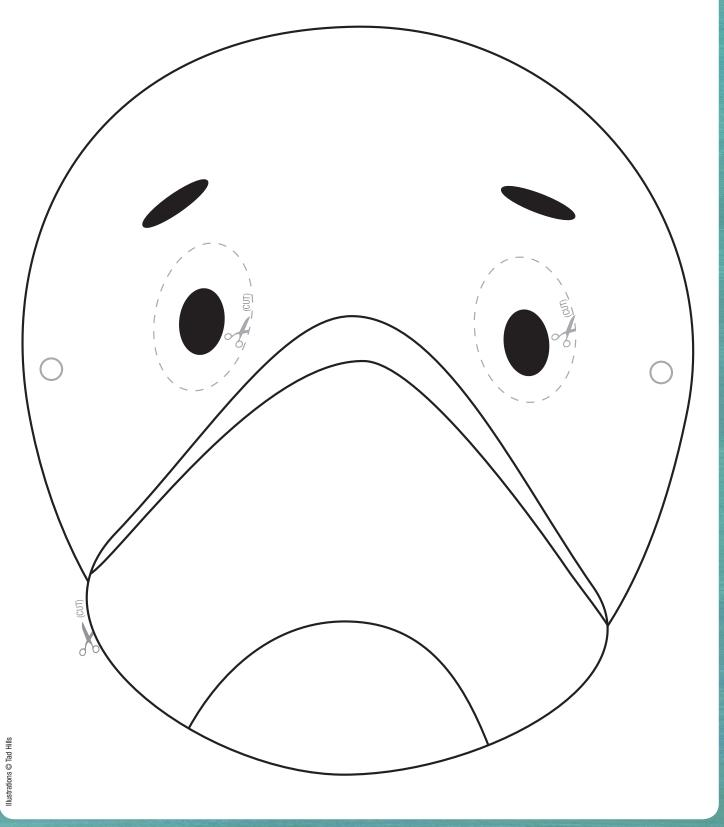
Look like Duck! With the help of an adult, cut out the mask below, and decorate it! Punch holes on either side of the mask and attach elastic or string tied to size.





Goose Mask

Look like Goose! With the help of an adult, cut out the mask below, and decorate it! Punch holes on either side of the mask and attach elastic or string tied to size.



Duck & Goose Feelings Matching Game

S

Can you tell how Duck & Goose are feeling? Match the word to the picture!

Angry



Happy



Sad



Sleepy



Scared






Color the Rainbow



A rainbow is an optical illusion that occurs when white light is refracted and reflected through raindrops.

Add colors to make your rainbow shine!







Wild Weather

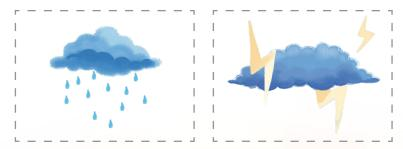


Have an adult cut out the pictures of the different weather scenarios on the dotted lines. Then match them with the correct label!


Stormy Sunny Rainy

Cloudy Rainbow

When working with sharp objects, make sure you have adult supervision and help!











Indoor **Scavenger Hunt**



There are lots of things to find in your living space on a rainy day! How many of the items below can you find? Compete with someone to see who finds the most!











□ Rain boots









☐ Salt and/or pepper




□ Stuffed animal □ Book with a blue cover
















WHO IS THAT?

There are many beautiful animals on our planet.

Can you name these?



1._____



2.____



3.____



4. _____



People Are

NATURAL BALANCE


This game requires enough space to play tag and is most fun when played outside. First, separate your kids into three groups: bobcats, grass, and mice. The game works exactly like tag, except each group can only tag one other group. Bobcats can tag mice because bobcats eat mice. Mice can tag grass because mice eat grass. And grass can tag bobcats, because when bobcats die, they feed the grass. If a player is tagged, they become the next species in the chain.

Bobcat → Mice → Grass → Bobcat

Periodically pause the game and check in on the balance of the species. Talk about how this balance is constantly in flux and how it impacts real plants and animals.








THIS IS THE SANDCASTLE THAT_____BUILT!


Build your own sandcastle in the space below!

meganmaynor.com kateberube.com

A WORD BANK FOR THE SANDCASTLE THAT YOU BUILT!

	Sand	Drawbridge	Lookout	Wall
1	Tower	Turret	Starfish	Seaweed
	Window	Flag	Shell	Balcony
1	Door	Seaglass	Moat	Stairs





What does your community look like?


Are there lots of wide-open fields or tall buildings?

Bumblebees buzzing around or peculiar pigeons people-watching from fire escapes?

Ask a grown-up to join you on this scavenger hunt and mark off what you find!

their devices and discover the beauty of their surroundings.

	☐ A fluffy cloud	A green leaf
1) M. M.	☐ Grass	STOP
	☐ A tiny dog	☐ A fallen tree branch
Sim Mali.	☐ A big rock	☐ A bug
	☐ A sidewalk	☐ A bird (or duck!)
Ly Charles		√ © D



A traffic light

A tall tree

As you walk around a park, you will notice many animals living near each other, but they don't all share the same habitat. Some live in the pond; some live in the trees; others live in the grass. Draw a line between each animal and its habitat.

Ask your family and friends what their surroundings look like—what animals are there, etc.—to encourage the human connection that is so important.





Squirrel







& Worm



Pigeon

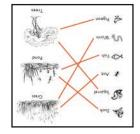


Pond

Grass

Trees









RHCBooks.com





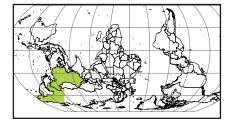
BETTE MIDLER




The Mandarin duck took a long journey to the pond in Central Park! Its native habitat is in China, Japan, and eastern Russia. With the help of a grown-up, find those countries on the map and color them in. Then find New York and notice the distance. How do you think the Mandarin duck got to New York?
















HEY, PSSST..

A PURPLE PERSON IS A HUMAN BEING WHO ASKS QUESTIONS, USES THEIR VOICE, HELPS OTHERS, WORKS REALLY HARD, AND STRIVES TO MAKE THE WORLD A BETTER PLACE.

The World Needs More PURPLE PEOPLE





PURPLE PEOPLE CHECKLIST

Were you a **PURPLE** person today? Check off everything you've accomplished!



↑ I ASKED tons of really great questions.







I WORKED super-duper hard.



I Was TOTALLY ME TODAY!



OOM HOUSE REN'S BOOKS RHCBOOKS.COM



LAUGH A LOT

Everyone loves to laugh, right? Here are some knock-knock jokes to keep you and your friends laughing.



Knock! Knock!
Who's there?
Tank!
Tank who?
You're welcome!

Knock! Knock!
Who's there?
Owls say!
Owls say who?
Yes, they do.



Knock! Knock! Who's there? Etch! Etch who? Bless you! Knock! Knock! Who's there? Beets! Beets who? Beets me!



Knock! Knock! Who's there?

____ who?

SPEAK UP

It's important to use your voice to give good ideas and share opinions, but it's also important to speak up for those who need help. Circle who's being a **PURPLE** person below. What should she or he say to the people using mean voices?





TIME TO COLOR

Color the world **PURPLE**! Draw your own family or even Penny and her friends all around the world!






What's Inside a Flower?



Use the word bank to label the parts of the flower, then color it in so it can attract pollinators!

WORD BANK: Leaf Flower Roots Petal Stem





How Does a Flower Grow?




Cut out the pictures below on the dotted lines.

Then, on your own sheet of paper, paste them in order to see the seed grow into a flower.

















ЧИЗМЕВ КЕЛ:





What Will You Grow?

What would you plant if you had your own garden? Design your own garden below!











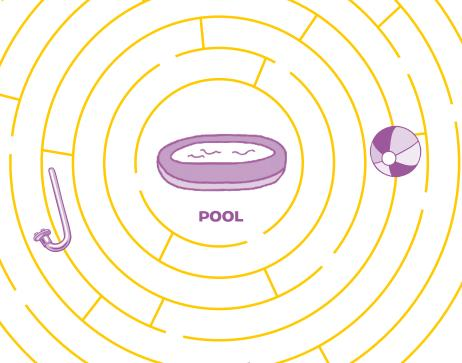
All Summer June Is Junie B. Month!

Pool-Time Fun!

Help Junie B. find her way to the pool!



ENTER






Read the story in Junie B. Jones: Aloha-ha-ha!



JunieBJones.com RHCB

Help Junie B. Get Ready for Summer!

Junie B. is home for summer vacation. Decorate her shirt and draw other summer items you think Junie B. needs this summer.





Read the story in Junie B. Jones: Aloha-ha-ha!

Wish You Were Here-and I Mean It!

Make your very own summer card to give to your bestest friends! Write a personal message letting them know about your summer vacation, then glue or tape a picture to the back of the frame.



Read the story in Junie B. Jones: Aloha-ha-ha! Reproducible Activity

JunieBJones.com RHCB

If I Were the Boss of Vacation

It's time for one of Junie B.'s favorite things—rewriting the rules! What would you do if you were the boss of vacation?



If I were the boss of vacation, we'd always go to Hawaii.

If I were the boss of vacation, _____.

If I were the boss of vacation, we'd never waste time sleeping.

If I were the boss of vacation, _____.

If I were the boss of vacation, I'd have pineapple-coconut pancakes every day.

If I were the boss of vacation, _____




Read the story in Junie B. Jones: Aloha-ha-ha!




Double the Fun!

Can you spot five differences in the second beach picture?









Read the story in Junie B. Jones: Aloha-ha-ha!

junie b. jones





JunieBJones.com RHCB

Summer Fun Scramble!

Junie B. loves summer. Who doesn't? Unscramble the letters below to make some fun summer-related words. Then unscramble the letters in the circles to see what Junie B. did while visiting Hawaii!



What activity did Junie B. do while in Hawaii?



Read the story in Junie B. Jones: Aloha-ha-ha!



ANSWER KEY:

SNORKEL JUNIE B.'S ACTIVITY: SMORE, LAKES. FISHING, POOLS, VACATION, ЗОИЗНІИЕ, АDVENTURE,